
Technical data

C E





Approvals

C

The pushbuttons, selector switches and pilot lights are approved by: - National approval agencies: UL, CSA and China Compulsory Product Certification

For detail information please contact ABB

Standards

	IEC 60947-1	Low-voltage switchgear and controlgear - Part 1: General rules
	IEC 60947-5-1	Low-voltage switchgear and controlgear - Part 5-1: Control circuit devices and switching elements - Electromechanical control circuit devices
8	IEC 60947-5-5	Low-voltage switchgear and controlgear - Part 5-5: Control circuit devices and switching elements - Electrical emergency stop device with mechanical latching function
	IEC 60073	Basic and safety principles for man-machine interface, marking and identification - Coding principles for indicators and actuators
	IEC 60529 EN 60947-1	Degrees of protection provided by enclosures (IP Code) Low-voltage switchgear and controlgear - Part 1: General rules
	EN 60947-5-1	Low-voltage switchgear and controlgear - Part 5-1: Control circuit devices and switching elements - Electromechanical control circuit devices
	EN 60947-5-5	Low-voltage switchgear and controlgear - Part 5-5: Control circuit devices and switching elements - Electrical emergency stop device with mechanical latching function
	EN 60073	Basic and safety principles for man-machine interface, marking and identification - Coding principles for indication devices and actuators
	EN 60529	Degrees of protection provided by enclosures (IP Code)
	EN 50013	Low-voltage switchgear and controlgear for industrial use - Terminal marking and distinctive number for particular control switches
	UL 508	Industrial Control Equipment
	CSA C22.2 No 14	Industrial Control Equipment

Degrees of protection

Operators	IP	UL/CSA
Pushbutton with flush or extended button, MP	IP 66	Type 1, 3R, 4, 4X, 12, 13
Double pushbutton, MPD	IP 66	Type1, 3R, 4, 4X, 12, 13
Mushroom pushbutton, momentary, MPM	IP 66	Type 1, 3R, 4, 4X, 12, 13
Emergency stop pushbutton, MPMT/P	IP 66	Type 1, 3R, 4, 4X, 12, 13
Selector switch, M2SS/M3SS	IP 66	Type 1, 3R, 4, 4X, 12, 13
Key operated selector switch, M2SSK/M3SSK	IP 66	Type 1, 3R, 4, 4X, 12
Toggle switch, MTS2/MTS3	IP 66	Type 1, 3R, 4, 4X, 12, 13
Definite purpose pushbutton,		
30 mm, KP6	IP 66	-
Reset button, KPR	IP 66	Type 1, 3R, 4, 4X, 12, 13
Pilot lights, ML	IP 66	Type 1, 3R, 4, 4X, 12, 13
Buzzer, KB	IP 65	Туре 4Х
Potentiometer, KT	IP 66	Type 1, 3R, 4, 4X, 12, 13
Contact block & transformer block	IP 20	
Enclosures	20	
Plastic enclosures Metallic enclosures	IP 66 IP 67	



Material


No ozone depleting substances in the products.

All front parts are made of polycarbonate

Material					
PC Polycarbonat	 High impact strength, good outdoor resis- tance. Can withstand light acid solutions, aliphatic hydrocarbons, paraffin, alcohols, animal and vegetable greases. 				
PSU Polysulphone	Can withstand high temperatures, acids, basic solutions, alkaline compounds, oils, alcohols.				
PA Polyamide	Can withstand high temperatures, ali- phatic, aromatic and chlorinated hydro- carbons, esters, ketone-aldehydes, alcohols and basic solutions.				
PBT	Can withstand high temperature, aliphatic and aromatic hydrocarbons, acids, basic solutions, alcohols, grease and oils				
Zinc	Good corrosion resistance in inland-, sea and industrial atmosphere.				
Light-alloy	Good corrosion resistance in inland-, sea and industrial atmosphere.				
Rubber	Chloroprene Nitrile				

8.28

Technical data



Mechanical life

Operators	
Pushbuttons with flush or extended	
button, momentary mushroom push- button	2 million operations
Selector switch, maintained mushroom pushbutton, key operated selector	
switch and double pushbutton	0.5 million operations
Emergency stop pushbutton	0.1 million operations
Toggle switch	1 million operations
Lockable pushbuttons	0.3 million operations
Temperature	
Ambient temperature during operation	-25 to +70 °C
Exception: All pilot devices with 2 W	
continuously lit filament bulb	-25 to +40 °C
Storage temperature	-30 to +85 °C

Terminals

Connectable area

Plus-minus Pozidriv No.2 screw with DIN-washer.

min. 1 x 0.5 mm ² /AWG 20 max. 2 x 2.5 mm ² /2 x AWG14
max. 2 X 2.5 mm ^{-/} 2 X AWG14
0.9 Nm

Recommended torque Tightening torque

Locking nut, M22

Min. 2 Nm Max. 2.3 Nm

Contact blocks Mechanical endurance

10 million operations Self cleaning contacts of silver, NC contact with positive opening. At voltages and currents below 24 V and 5.6 mA two contact blocks in parallel are recommended. As an alternative, gold plated contacts can be used.

Ratings as per UL, CSA, NE	A600		Q600		
		AC		DC	
Rated insulation voltage		600 V		600 V	
Rated thermal current		10 A		2.5 A	
Rated operational current	at 120 V	6 A	at 125 V	0.55 A	
	240 V	3 A	250 V	0.27 A	
	480 V	1.5 A	480 V	0.10 A	
	600 V	1.2 A	600 V	0.10 A	
Ratings as per IEC 60 947-5	-1				
Rated insulation voltage, U_{i}		690 V			
Rated thermal current, I _{th}		10 A			
Rated operational current, I					
utilisation category AC 15,	at 120 V	8 A			
	230 V	6 A			
	400 V	4 A			
	690 V	2 A			
Rated operational current, I					
utilisation category DC 13,	at 24 V	5 A			
	125 V	1.1 A			
	250 V	0.55 A			
Contact resistance		< 25 m			
Compulsory function test	at	5V, 16 m	A		
Max. number of contact blo	cks per ope	rator 1			
Pushbutton, toggle switch an	d				
mushroom pushbutton		6			
Maintained pushbutton		4			
Double pushbutton, selector switch,					
key operated selector switch					
emergency stop pushbutton	4				
Short circuit protection	10.4				
Max. fuse at 1 kA	16 A ordinary 10 A delayed				
		IU A del	ayeo		

vels on the 3- block holder. ① The contact bl Only one leve

bloc	ks (can	be	stac	ked	in	max.	two	level	S (
el is i	acc	epte	ed o	on th	e 5-	ble	ock h	older	:	

Lamp block

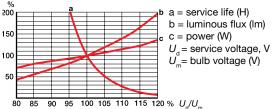
•	
Ratings as per IEC 60 947-5-1	
Rated insulation voltage	230 V
Base	Ba 9s
Permissible power, up to	2 W
O and a stift of file way to be the	

Service life of filament bulb

Relative service life, luminous flux and power consumption at different service voltages.

It is generally true to say that bulbs for lower voltages give more light and have better vibration-withstand capability than bulbs for higher voltages.

Service life



Lamp comparison

Bulb Approx. Catalog No. life (hours)		Shock and service immunity	J J J		Brightness consumption
Filament	(/	+	+	+	+++
LED	25 000 - 50 000	+++	++	++	++

Very good +++ Good ++

Less good +

Transformer block

Suitable for filament bulb 6 or 24 V AC and 1.2 W and LED 24 V.

Rated power	1.5 W
Rated voltage	Ratio, see
	Accessories page 8.25
Rated insulation voltage acc. to IEC	
70 °C (DT)	Class E